### Passkey is spelled with a lowercase "p" **Joel and Charles**

### What's Relevant?

### Biometrics

- Facial Recognition research began in 1964 with Woody Bledsoe, Helen Chan Wolf and Charles Bisson
- The FBI in the US researched automated fingerprint identification in 1969 and funded prototypes for scanners in 1975
- Sirovich and Kirby researched using linear algebra for facial recognition in 1988, which evolved into Eigenface
- Bill Gates predicted the death of the password in 2004
- JWT introduced in 2010

### Elsewhere...

- Fernando Corbató conceived of passwords on computers in 1960
- German Helmut Gröttrup patented putting an integrated circuit on a card in 1968
- French Roland Moreno patented secure memory on a "smart card" in 1974
- SecurID was released in 1993 by Secure Dynamics (merged with RSA Data Security)
- AT&T filed a U.S. patent for 2FA in 1996
- RSA introduced SecurID software tokens in 2002
- Yubikey was introduced in 2008
- Duo Security was founded in 2010  $\bullet$
- Webauthn proposed and the FIDO Alliance was formed in 2013  $\bullet$





https://commons.wikimedia.org/wiki/File:RSA-SecurID-Token.jpg



# **10 Years Of Biometrics at Apple**

- Keychain was released in 1999, for Mac OS 8.6
- The iPhone 5s introduced the first onboard biometric sensor for Apple products in 2013
- The Mac got the Touch Bar in 2016
- Face ID was introduced in 2017 on the iPhone X
- Magic Keyboard with Touch ID released in 2021
- Passkey support added in 2022

# Passwords, tokens, and passkeys

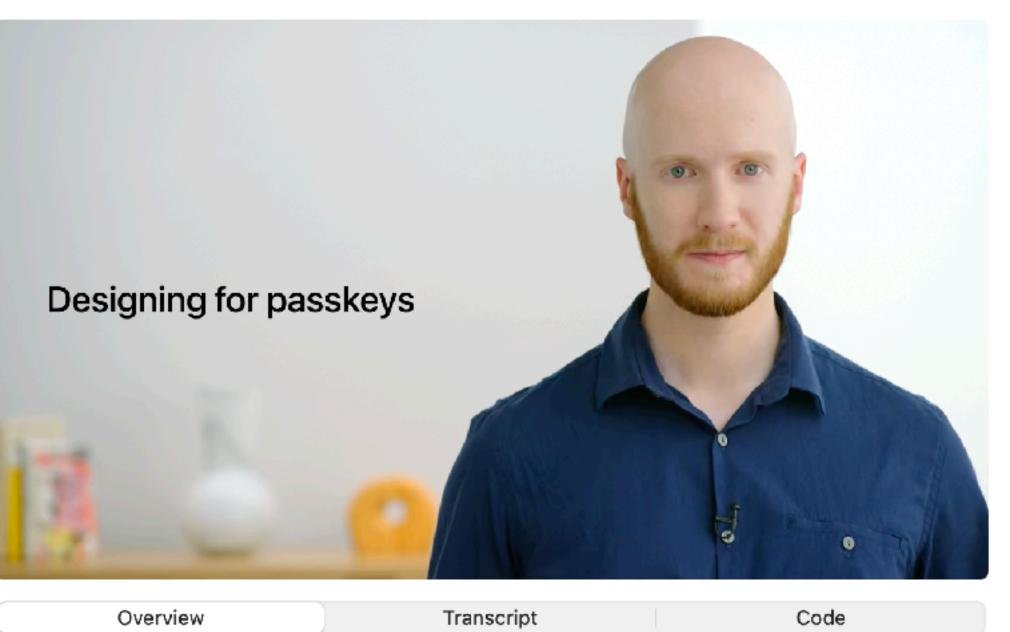
### FIDO2 was introduced in 2018

# Passkeys are an implementation of the FIDO2 standard

### Instead of being on hardware, FIDO credentials can be on multiple devices

# They are also cross-platform

### **WWDC 2022**



### Meet passkeys

WWDC22 25m left 🖄 Supports Copy Code

It's time for a security upgrade: Learn how to add support for passkeys to create a quick and easy sign in experience for people, all while offering a radical increase to account security. Passkeys are simple and strong credentials built to eliminate phishing attacks. We'll share how passkeys are designed with security in mind, show you how people will use them, go over how to integrate passkeys in your log in flow, and explore the platform and web APIs you need to adopt this feature.

### Ð

# Google introduced passkey support in 2022

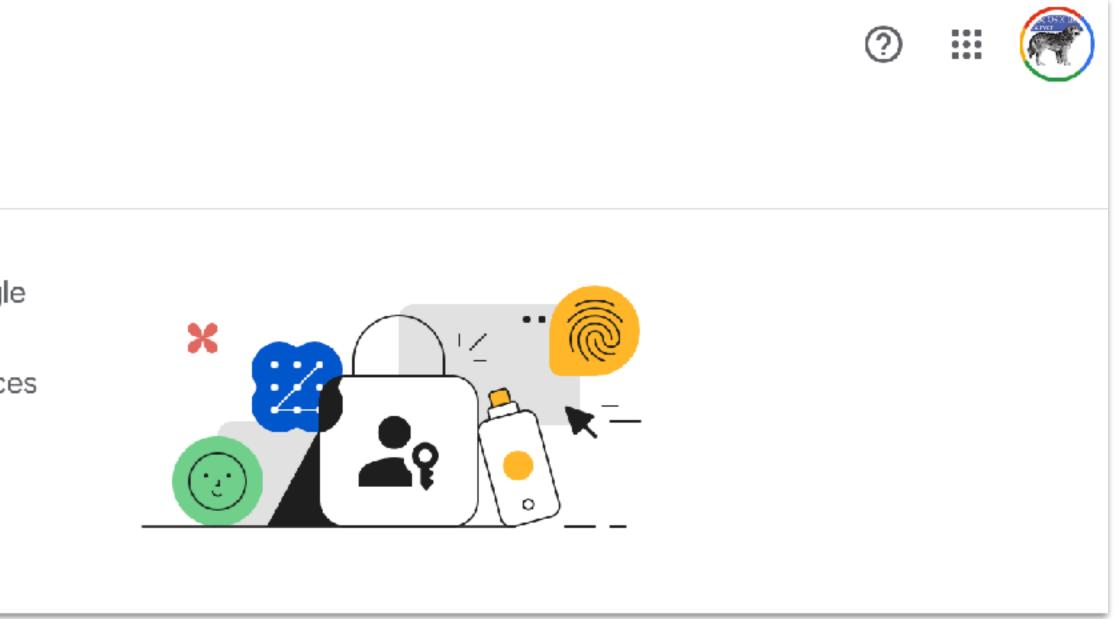
### Click "Create a Passkey" From Accounts -> Security

### Google Account

### ← Passkeys

Passkeys enable you to securely sign in to your Google Account using your fingerprint, face, screen lock, or hardware security key. Only set up passkeys on devices you own. Learn more

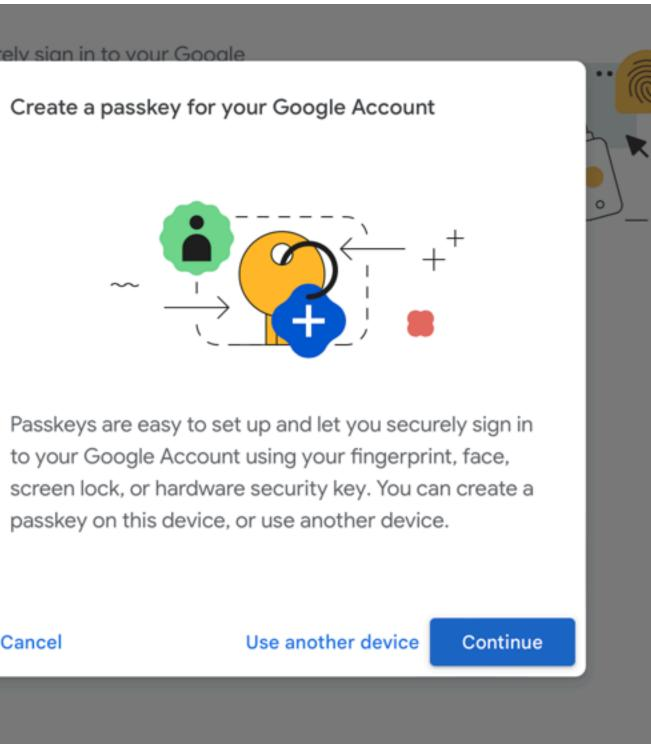
+ Create a passkey



## **Click Continue**

ou to securely sign in to your Google ur finge key. Or ore

key



Cancel

# Give Fingerprint

you to securely sign in to your Google our fingerprint, face, screen lock, or

y key. On nore skey "cedg iCloud

Do you want to "cedge318@gmail.com" iCloud Keychain and are do

Continue

•		
	Cancel	
		<u> </u>
o save a passkey for "? Passkeys are saved in available for sign in on a levices.	-	
e with Touch ID		

### Get Passkey

### Passkeys

Passkeys enable you to securely sign in to your Google Account using your fingerprint, face, screen lock, or hardware security key. Only set up passkeys on devices you own. Learn more

### Passkeys you created

PASSKEYS



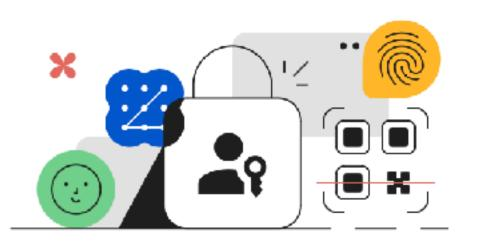
iCloud Keychain Created: Just now Last used: Not yet used

+ Create a passkey

1 ×

# Verify From The Accounts Page

cedge318@gmail.com ∨



Your device will ask for your fingerprint, face, or screen lock

 $\bullet$ 

Try another way

English (United States)

### Google

### Use your passkey to confirm it's really you

	Continue	
Help	Privacy	Terms

← Passkeys		
	to securely sign in to your Google Account using your en lock, or hardware security key. Only set up passkeys L <mark>earn more</mark>	
Passkeys you	Remove your only passkey?	
Google Created Last use	You will no longer be able to sign in using a passkey and will have to use your previous sign in method. You can create a new passkey at any time.	0 ×
	Cancel Remove	
+ Create a pass	skey	

### **Click the X to Disable**

## **Repeat Process In Chrome**

### < Passkeys

Passkeys enable you to securely sign in to your Google Account using your fingerprint, face, screen lock, or hardware security key. Only set up passkeys on devices you own. Learn more

### Passkeys you created

PASSKEYS

1

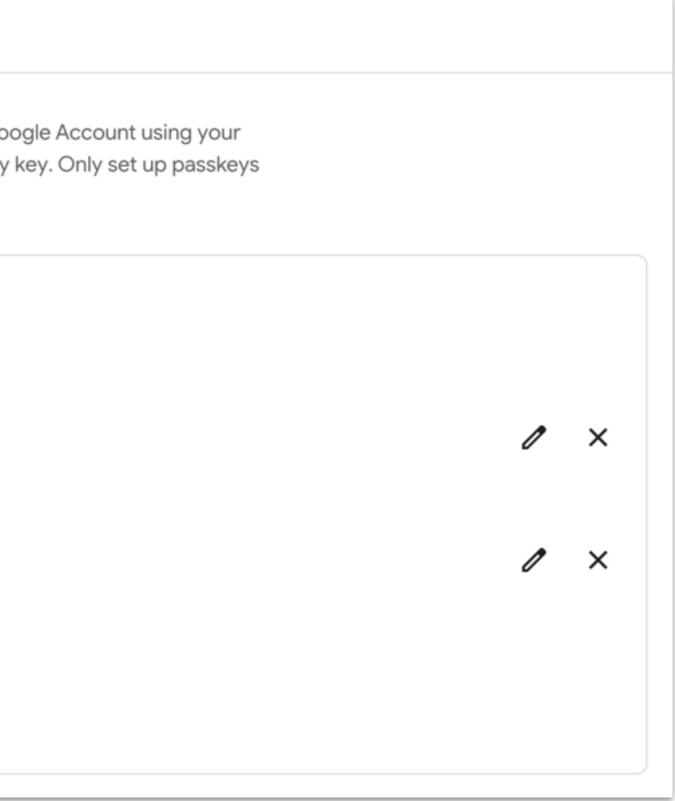
iCloud Keychain Created: 8 minutes ago Last used: Not yet used

-		۱	
Ċ,	2	L	

### Chrome on Mac

Created: Just now Last used: Not yet used

+ Create a passkey



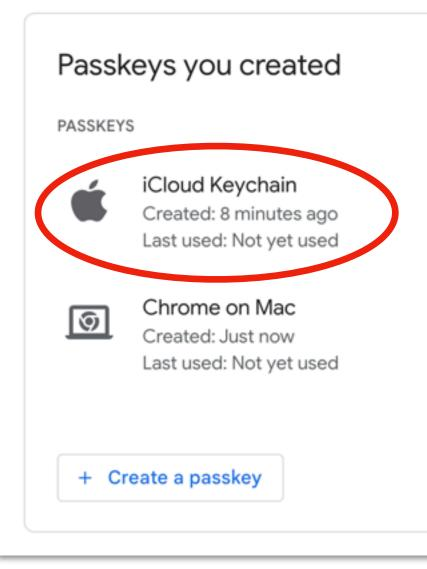
# **Repeat Process In Chrome**

1 ×

1 ×

### e Passkeys

Passkeys enable you to securely sign in to your Google Account using your fingerprint, face, screen lock, or hardware security key. Only set up passkeys on devices you own. Learn more



### Passkeys Require iCloud Keychain, Which Only Came To MAIDs In The Past Few Weeks

# **Repeat Process In Chrome**

1 ×

1 X

### e Passkeys

Passkeys enable you to securely sign in to your Google Account using your fingerprint, face, screen lock, or hardware security key. Only set up passkeys on devices you own. Learn more

Passk	keys you created
PASSKEY	S
Ú	iCloud Keychain Created: 8 minutes ago Last used: Not yet used
<u></u>	<b>Chrome on Mac</b> Created: Just now Last used: Not yet used
+ Cı	reate a passkey

### Each Password Manager Needs Its Own passkey



# But Then - No Need On iPhone

Account

 $\leftarrow$ 

? .... Passkeys You already have a passkey on this device X ≮-0



You're all set on this device. If you want to, you can create a passkey on another device.

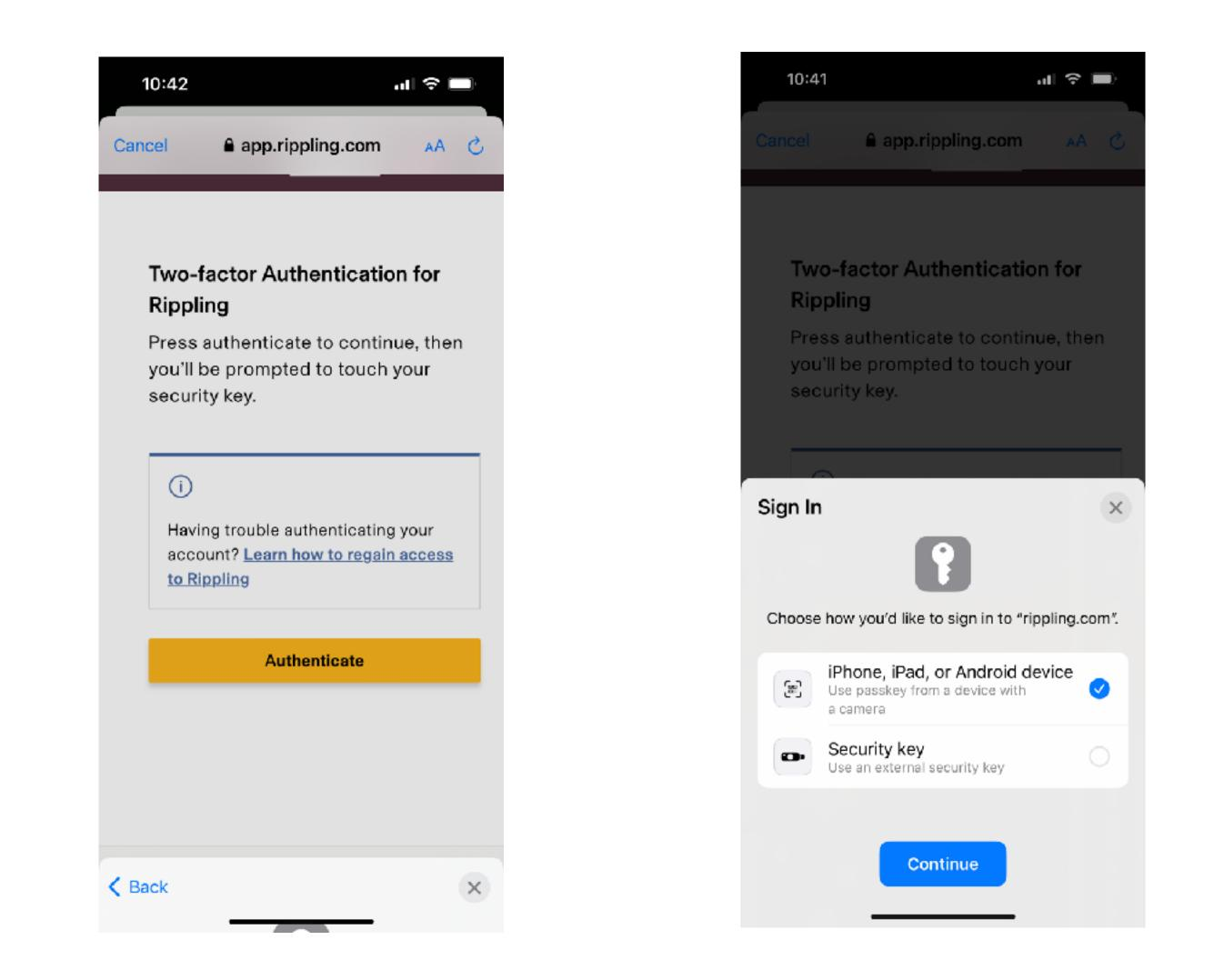
# Do you still have a password for Google, though?

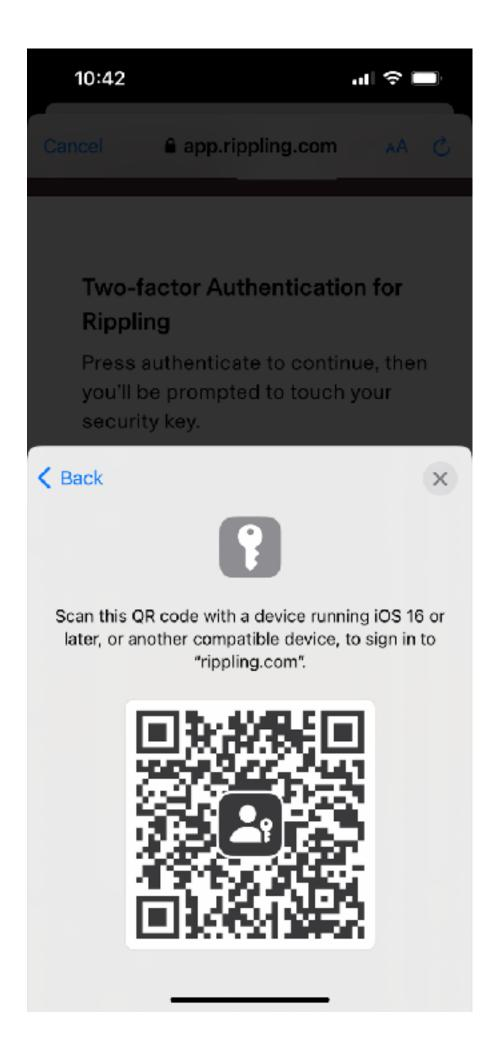
# PINs for biometrics && passwords to get passkeys

### Other vendors

# Rippling introduced support in 2023

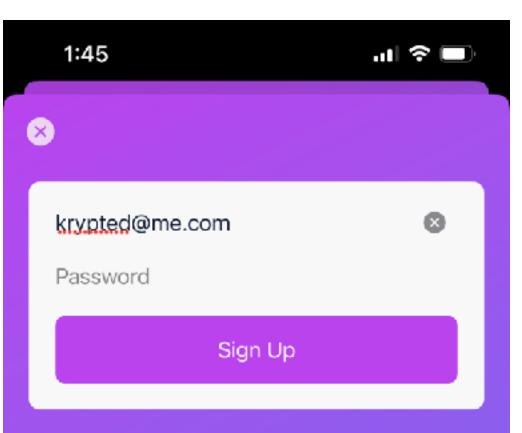
# Log Into Web App



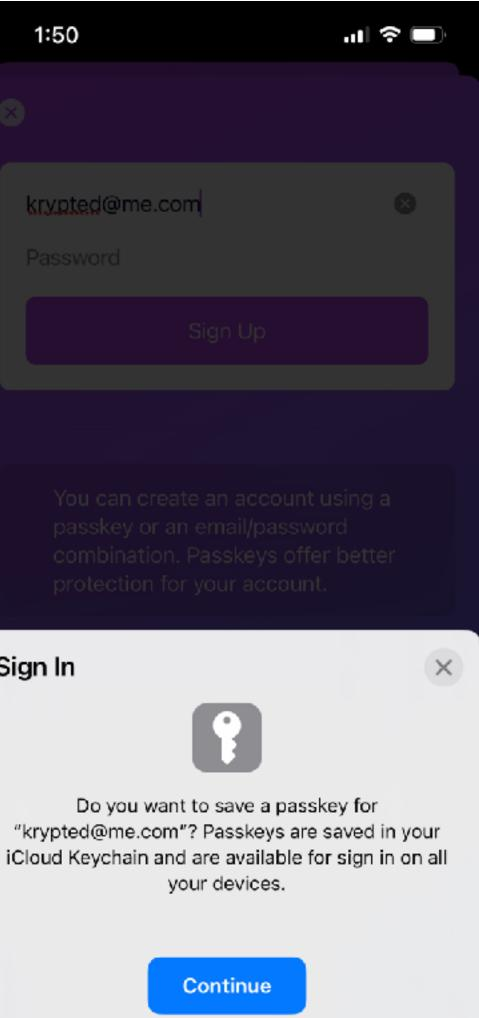


## Random App We Don't Endorse

# A Typical Flow



You can create an account using a passkey or an email/password combination. Passkeys offer better protection for your account.



Sign In

Save on Another Device

1:57 ոլ 🗢 🗖 **〈** Settings Manage Passkeys

Active Passkeys

No passkeys have been added yet. Add one below to be able to securely log in on any device without needing a password.

Add New Passkey

## Illustrates again, a password AND a passkey

### Joel's PassStash

# Simple Enough So Far

# But We Can't See Much In Keychain Access

## The Future of Keychain Access?

### Manage Your Passwords in System Settings

Go to Passwords in System Settings to manage your passwords and passkeys, set up verification codes, and view security recommendations to keep your accounts safe.

### **Open Passwords**

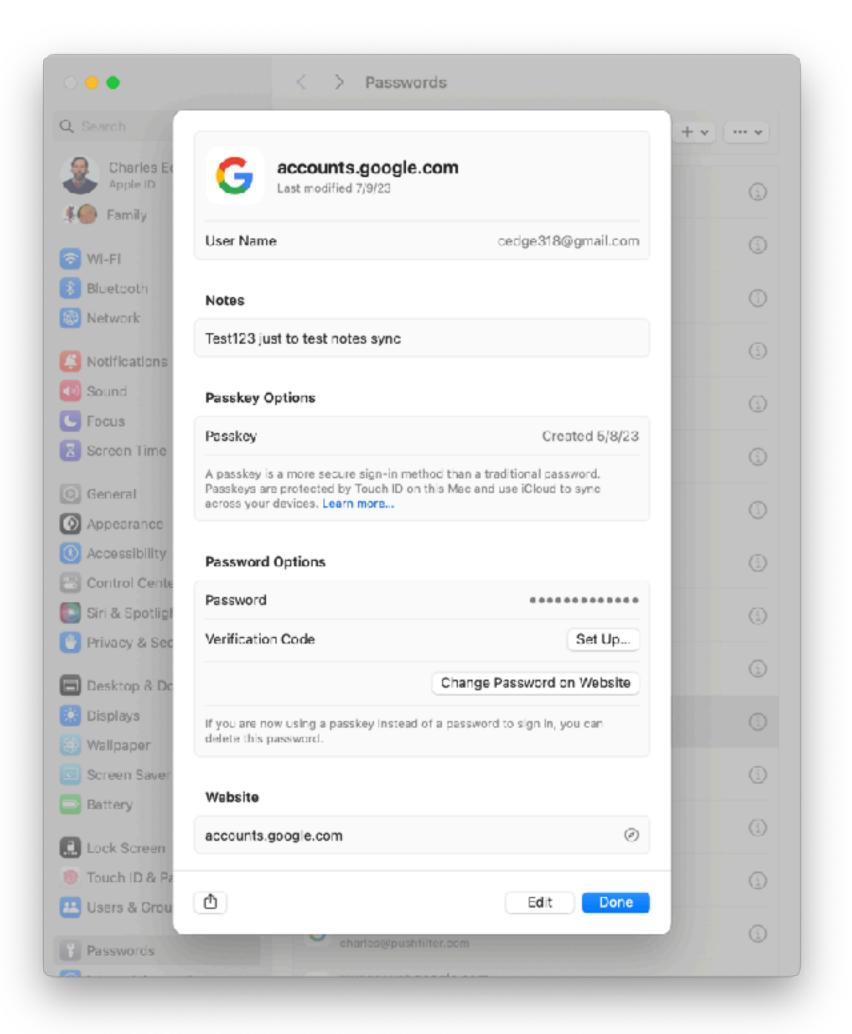
**Open Keychain Access** 

Do not show this message again



Q. Search	Q webau	0 +	• • • • • •
Charles Ed			
Family	webauthn.io		(1)
	Last modified 5/9/23		(
🛜 WI-FI	User Name	krypted@me.com	
8 Bluetooth	USU NEMC	ki ypterionolioni	0
🛞 Network	Notes		3
Notifications	Add Notes		
Sound			
C Focus			
Screen Time	Passkey Options		
🕑 General	Passkey	Created 1/27/23	
O Appearance			
O Accessibility	A passkey is a more secure sign-in method Passkeys are protected by Touch ID on this		
Control Cente	across your devices. Learn more		
Siri & Spotligh	Password Options		
		Add Password	
Desktop & Dc	Password	Add Password	
Displays	Website		
Wallpaper		0	
Screen Saver Battery	webauthn.io	0	
_			
Lock Screen	Delete Passkey	Edit Done	
Touch ID & Pa.			
😬 Users & Group	3		

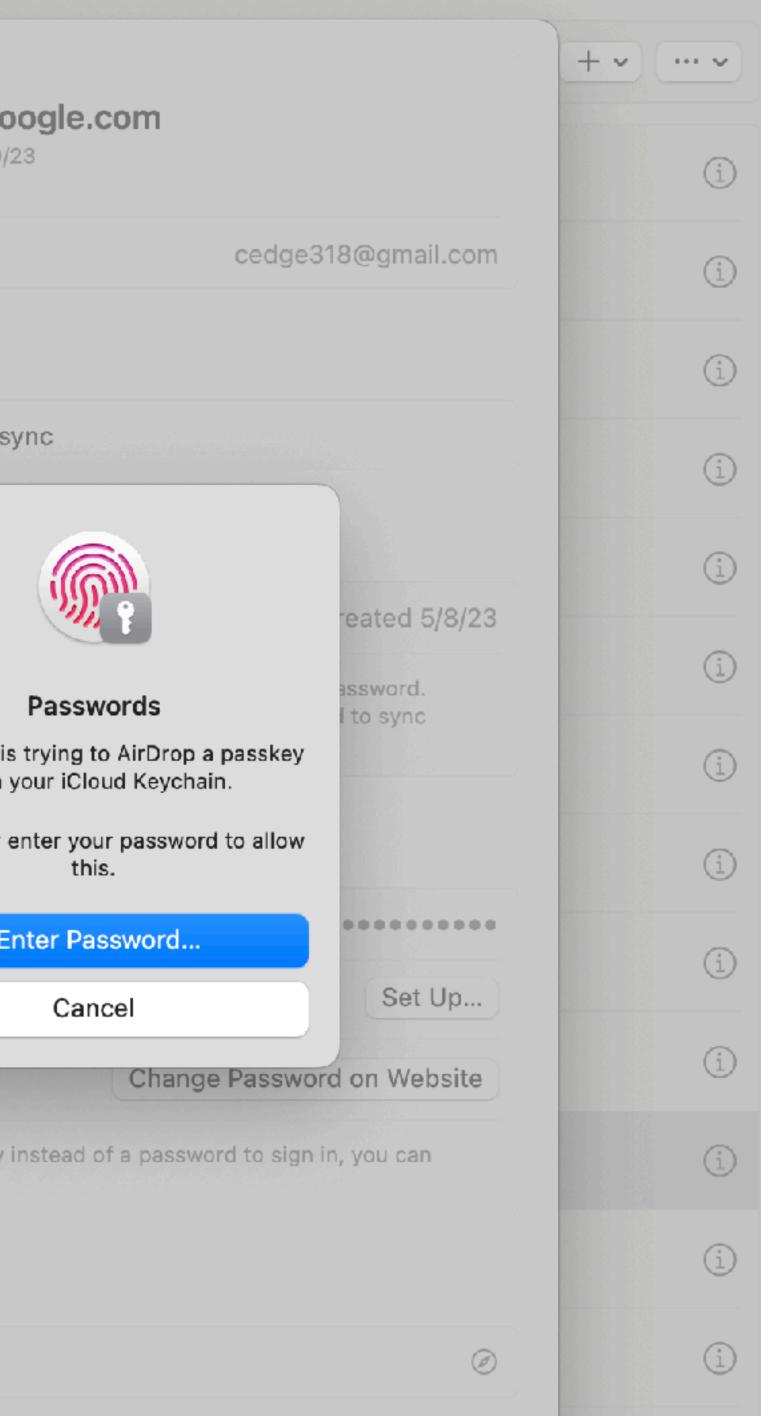
### In System Preferences



Q Search				+ • · · ·
Charles Et Apple ID	G accounts	s.google.com 17/9/23		(
Family	User Name	ce	dge318@gmall.com	(3
<ul> <li>Wi-Fi</li> <li>Bluetooth</li> </ul>	Notes			(
🛞 Notwork	Test123 just to test not	tes sync		
Notifications				0
<ul> <li>Sound</li> <li>Focus</li> </ul>	Passkey Opti			(
Screen Time	Passkey A passkey is a r	WAA Y	reated 5/8/23	(
🔘 General	Pesskeys are pr across your dev Pasawo	Passwords rds is trying to AirDrop a pass	ta sync	0
Appearance		from your iCloud Keychain.		-
O Accessibility	Password Op Touch I	D or enter your password to a this.	llow	(
😑 Control Cente	Password	Enter Password		(
Privacy & Sec	Verification C	Cancel	Set Up	
🕞 Desktop & Do		Change Pas	ssword on Website	
🔅 Displays	If you are now using a pas delete this password.	skey instead of a password to	sign in, you can	3
🛞 Wallpaper				
Screen Saver	Website			(
Battery	accounts.google.com		ø	0
Lock Screen	accounting of ground		0	
🛞 Touch ID & Pa				3
🔛 Users & Grou	<u></u>		Edit Done	

### And You Can Share

Q Search		
Charles Ed Apple ID		<b>counts.goo</b> t modified 7/9/23
Family	User Name	
🔁 Wi-Fi		
Bluetooth	Notes	
Wetwork	Test123 just to	test notes syn
Notifications		
Sound	Passkey Opti	
<b>Focus</b>	Passkey	
Screen Time	A passkey is a r	
General	Passkeys are pr across your dev	P Passwords is tr
Appearance		from you
C Accessibility	Password Op	Touch ID or ent
Control Cente	Password	Ent
Siri & Spotligh		Ent
Privacy & Sec	Verification C	
Desktop & Do		
Displays	If you are now us	sing a passkey ins
🛞 Wallpaper	delete this passv	vord.
Screen Saver	101-1-1	
Battery	Website	
Lock Screen	accounts.goog	gle.com



# Passkeys in Chrome

 $\sim$ 

### Passkeys are managed from Settings -> Autofill -> Manage Passkeys


### Store passkeys in macOS

You can save passkeys in your Chrome profile, where they're protected by a macOS Keychain.

Important: Chrome can't save or use passkeys stored in iCloud Keychain. If your computer is lost or the Chrome profile is deleted, you can't recover your passkeys.

Manage passkeys in macOS

• Password Manager X S	ettings - Passl	keys X	+		
Chrome   chrome://settings/passkeys					
Settings	Q Searc	ch settings			
You and Google	← Pas	skeys			
Autofill and passwords					
Privacy and security	These pas	sskeys are only sav	ed on this device. The	ey aren't saved to your	
Performance	Site	e		Username	
Appearance	3	google.com		cedge318@gmail.cor	
Search engine	6	webauthn.io		bob@yourunclue.org	
Default browser		webevabe is			
On startup	U	webauthn.io		charles@me.com	
Languages	3	webauthn.io		krypted@mac.com	
	3	webauthn.io		krypted@me.com	
	3	webauthn.io		test@test.com	
-					
-					
Extensions					
About Chrome					
	C Chrome chrome://settings/passke Settings You and Google Autofill and passwords Privacy and security Performance Appearance Search engine Default browser On startup Languages Downloads Accessibility System Reset settings	C Chrome   chrome://settings/passkeys   Settings Q   You and Google ←   Autofill and passwords These part   Privacy and security These part   Performance Situ   Appearance ③   Search engine ④   Default browser ④   On startup ④   Languages ④   Downloads ④   Accessibility ⑤   System Reset settings   Extensions ☑	C Chrome chrome://settings/passkeys   Settings Search settings   You and Google <ul> <li>Autofill and passwords</li> </ul> Privacy and security <ul> <li>Performance</li> <li>Search engine</li> <li>Default browser</li> <li>On startup</li> <li>Languages</li> <li>Downloads</li> <li>Accessibility</li> <li>System</li> <li>Reset settings</li> <li>Extensions</li> </ul>	C Chrome chrome://settings/passkeys   Settings Search settings   You and Google <ul> <li>Autofill and passwords</li> </ul> Privacy and security   Performance   Appearance   Search engine   Default browser   On startup   Languages   Downloads   Accessibility   System   Reset settings	

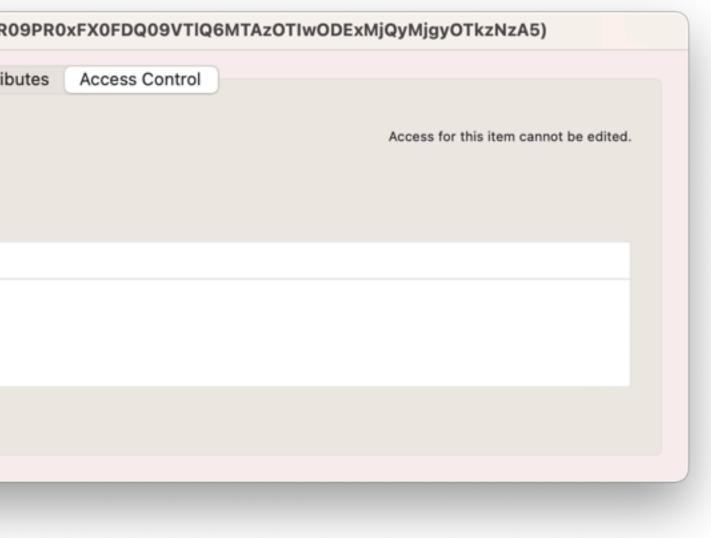


# Now that it's in Chrome

	Attributes Access Control
Name	Password Manager Metadata: google.com (R09PR0xFX0FDQ09VTlQ6MTAzOTIwODExMjQyMjgyOTkzNzA5)
CO Kind	Password Manager Metadata
Account	R09PR0xFX0FDQ09VTIQ6MTAzOTIwODExMjQyMjgyOTkzNzA5
Where	https://google.com
Comments	
Show password	:
	Save Changes

	and a shirit is an	
A	ccess group for this item:	
	Name	
	com.apple.password-n	nanager

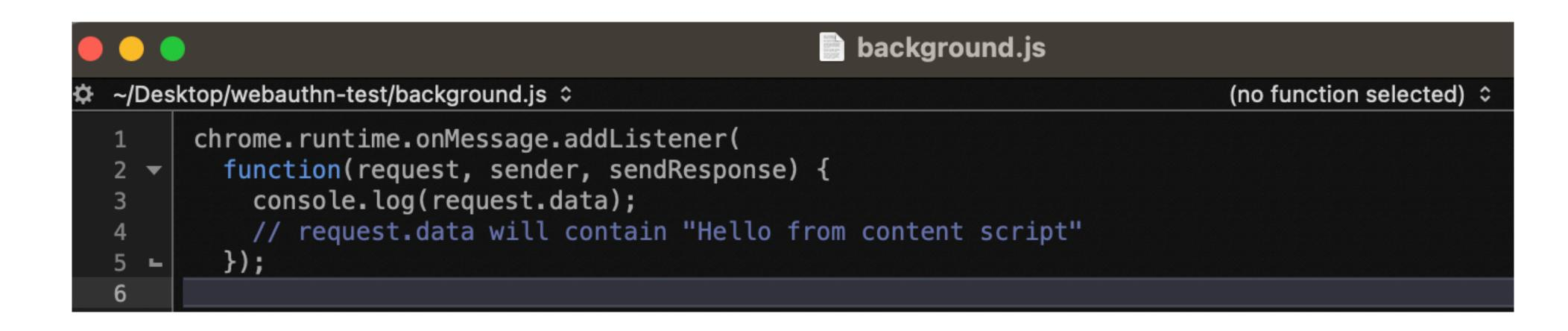
### But...



# Under The Hood

# Navigator Endpoints

- Webauthn-ish, with some other options
- navigator.credentials.create: Creates the passkey <u>https://w3c.github.io/</u> webappsec-credential-management/#dom-credentialscontainer-create
- navigator.credentials.get: Gets the passkey <u>https://w3c.github.io/</u> webappsec-credential-management/#dom-credentialscontainer-get
- These are well documented, so...
- Let's make a Chrome Extension



### The Listener

### A Pop-up On navigator.credentials.create

\$ ~/	Des	ktop/webauthn-test/popup.html 💲
1		html
2	-	<html></html>
3	-	<head></head>
4	-	<script></td></tr><tr><td>5</td><td>-</td><td><pre>document.getElementById("ok-</pre></td></tr><tr><td>6</td><td></td><td><pre>navigator.credentials.cr</pre></td></tr><tr><td>7</td><td>-</td><td>});</td></tr><tr><td>8</td><td>-</td><td></script>
9		
10		<title>Block Navigator Credentia&lt;/td&gt;&lt;/tr&gt;&lt;tr&gt;&lt;td&gt;11&lt;/td&gt;&lt;td&gt;-&lt;/td&gt;&lt;td&gt;&lt;/head&gt;&lt;/td&gt;&lt;/tr&gt;&lt;tr&gt;&lt;th&gt;12&lt;/th&gt;&lt;th&gt;•&lt;/th&gt;&lt;th&gt;&lt;body&gt;&lt;/th&gt;&lt;/tr&gt;&lt;tr&gt;&lt;th&gt;13&lt;/th&gt;&lt;th&gt;&lt;/th&gt;&lt;th&gt;&lt;button id="ok-button"&gt;OK&lt;/butto&lt;/th&gt;&lt;/tr&gt;&lt;tr&gt;&lt;th&gt;14&lt;/th&gt;&lt;th&gt;-&lt;/th&gt;&lt;th&gt;&lt;/body&gt;&lt;/th&gt;&lt;/tr&gt;&lt;tr&gt;&lt;th&gt;15&lt;/th&gt;&lt;th&gt;-&lt;/th&gt;&lt;th&gt;&lt;/html&gt;&lt;/th&gt;&lt;/tr&gt;&lt;tr&gt;&lt;td&gt;16&lt;/td&gt;&lt;td&gt;&lt;/td&gt;&lt;td&gt;&lt;/td&gt;&lt;/tr&gt;&lt;tr&gt;&lt;th&gt;&lt;/th&gt;&lt;th&gt;&lt;/th&gt;&lt;th&gt;&lt;/th&gt;&lt;/tr&gt;&lt;/tbody&gt;&lt;/table&gt;</title>

(no function selected) \$

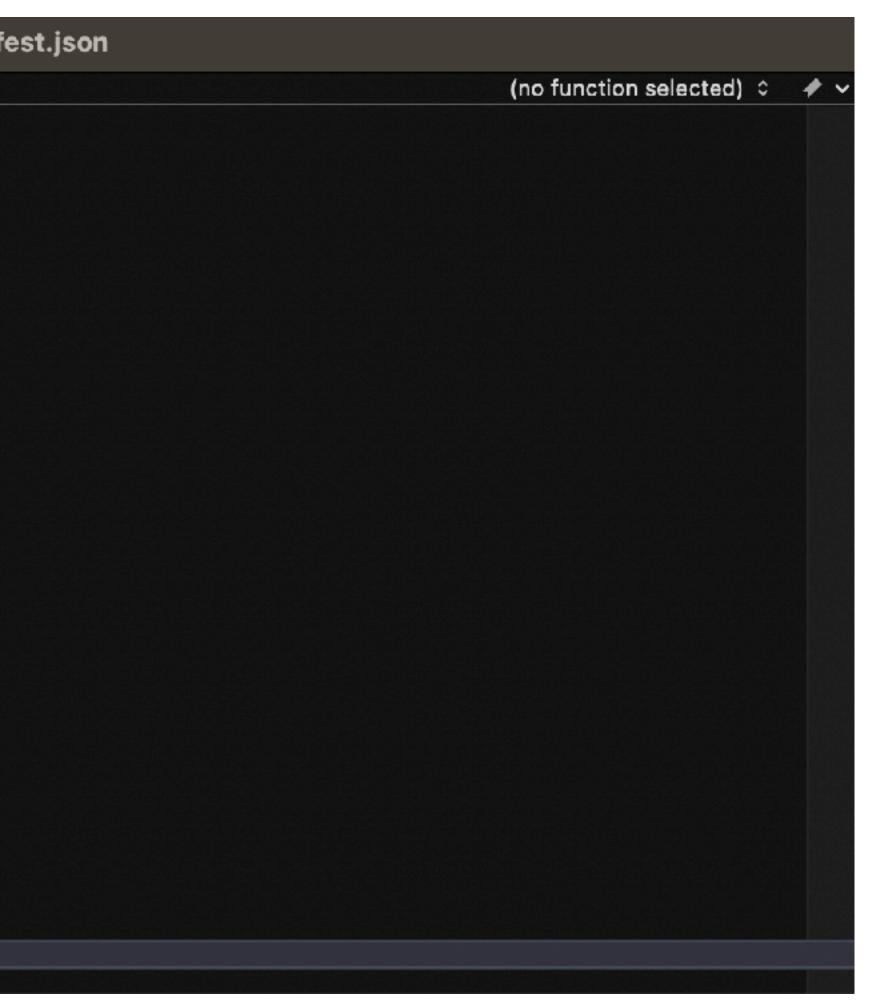
-button").addEventListener("click", function(){
reate();

als</title>

on>

### A Manifest That Includes "webRequest"

```
manifest.json
A ~/Desktop/webauthn-test/manifest.json 
     •
           "manifest_version": 2,
   2
           "name": "Web Extension",
   3
           "version": "1.0",
   4
           "permissions": [
   5 🔻
             "tabs",
   6
             "storage",
   7
             "webRequest",
   8
             "webRequestBlocking",
   9
             "<all_urls>",
  10
             "runtime",
  11
             "https://*/",
  12
             "http://*/"
  13
  14 -
           1,
           "background": {
  15 🔻
             "scripts": ["background.js"]
  16
           },
  17 -
           "content_scripts": [
  18 🔻
  19 🔻
               "matches": ["<all_urls>"],
  20
               "js": ["content_script.js"]
  21
  22 -
  23 -
           "browser_action": {
  24 🔻
             "default_popup": "popup.html"
  25
  20
  27 🛏
  28
```



# And A Script

~/Des	sktop/webauthn-test/content_script.js 💲
1 -	const code = `
2	// Step 1: Create the wrapper f
3	<u>const</u> realCreate = navigator.cr
4	<pre>function myCreateWrapper() {</pre>
5	// alert(JSON.stringify(argum
6	<pre>// prompt("Data", JSON.stringi</pre>
7	<pre>let res = realCreate.apply(na</pre>
8	<pre>res.then(function (value) {</pre>
9	
10	const utf8Decoder = new TextD
11	
12	<u>const</u> decodedClientData = u
13	<pre>const clientDataObj = JSON.</pre>
14	<pre>// console.log(clientData0b</pre>
15	
16	<pre>const decodedAttestationObje</pre>
17	value.response.attestation0
18	
19	<u>const</u> {authData} = decodedAt
20	
21	<pre>// get the length of the crew</pre>
22	<u>const</u> dataView = new DataView
23	<pre>new ArrayBuffer(2));</pre>
24	<pre>const idLenBytes = authData.</pre>
25	idLenBytes.forEach(
26	(value, index) => dataVi
27	index, value));
28	<u>const</u> credentialIdLength = d
29	(/ and the andartic) TD
30	<pre>// get the credential ID</pre>
31	<u>const</u> credentialId = authDat
32 33	55, 55 + credentialIdLen
33 34	<pre>// get the public key object</pre>
35	<u>const</u> publicKeyBytes = authD
36	55 + credentialIdLength)
37	55 · credentid cideengen,
38	<pre>// the publicKeyBytes are en</pre>
39	<u>const</u> publicKeyObject = CBOR
40	<pre>publicKeyBytes.buffer);</pre>
41	,,,,,,,,,,,,,,,,,,,,,,,,,,,,,,,,,,,,
42	
43	<u>const</u> data = {
44	id:value.id,
45	authenticatorAttachment:val
46	type:value.type,
47	<pre>clientData:clientDataObj,</pre>
48	authData:publicKeyObject
49	}
50	<pre>// alert(JSON.stringify(data</pre>
51	localStorage.setItem('challen
52	<pre>// Create a Blob object</pre>
53	<u>const</u> valueJson = JSON.string
54	<u>const</u> blob = new Blob([value]

(functions) 0

```
function
redentials.create.bind(navigator.credentials);
```

```
ments));
ify(arguments))
avigator.credentials, arguments);
```

```
Decoder("utf-8");
```

```
utf8Decoder.decode(value.response.clientDataJSON);
.parse(decodedClientData);
bj);
```

ect = CBOR.decode( Dbject);

```
ttestationObject;
```

```
edential ID
ew(
```

.slice(53, 55);

iew.setUint8(

dataView.getUint16();

```
ta.slice(
ngth);
```

```
Data.slice(
);
```

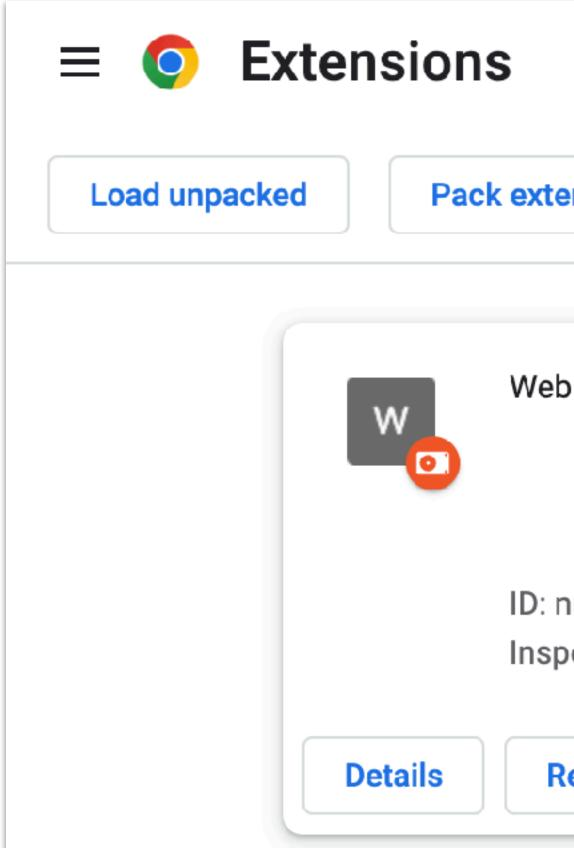
ncoded again as CBOR R.decode(

lue.authenticatorAttachment,

```
a));
ngeId', value.id);
```

gify(data); Json], {type: 'text/json'});

## Load The Extension



		Q	Sea	rch extensi	c
ension	Update				_
Extension	<b>1</b> .0				
	ngccogccdoig <u>background p</u>		ebjhf		
emove	Errors		C		

# Make The Passkey Again

		BOOM Spindle Doctor
$\mathbb{B} \mid < >$	{••} data (3)	
${\color{red} \clubsuit}$ data (3) $\rangle$	No Selection	
1 <b>{"i</b>	<pre>d":"pTNbIFb_0A8ZS ,"authenticatorA ,"clientData":{" .create" ,"challenge":"AE ZrBcj1vAtbakL1JC H6lzhU8vCBm3W09r .com","crossOrig {"0":62,"1":148, ,"9":225,"10":46 ,"17":29,"18":15 ,"24":172,"25":46 ,"31":204},"-3": {"0":158,"1":43, ,"9":102,"10":22 ,"17":49,"18":25 ,"24":40,"25":27 ,"31":32}}</pre>	ttachmen type":"w z12CkIaL y1fgD8nE imZedK0H in":fals "2":158, ),"11":15 2,"19":1 2,"26":1 2,"26":1 2,"19":1 2,"19":2
2		

data (3).json

Q3khRUHqgla-pzKcNeiiYIU" nt":"platform","type":"public-key" webauthn

LC1XbL3egDJ8FWQdVbcSx5HbGS2SAtdb4b473UEYH3TrLM ECmLzfemU0gyUdWuJ7cJiZqVws4siHIVvYUynpQPZT\_pIm HfEw","origin":"https://accounts.google se},"authData":{"1":2,"3":-7,"-1":1,"-2": ,"3":39,"4":223,"5":154,"6":207,"7":105,"8":7 50,"12":89,"13":100,"14":99,"15":250,"16":134 148,"20":43,"21":103,"22":174,"23":66 172,"27":252,"28":91,"29":181,"30":81

3":64,"4":23,"5":173,"6":160,"7":106,"8":186 103,"12":95,"13":100,"14":0,"15":116,"16":47 229,"20":255,"21":186,"22":177,"23":131 88,"27":101,"28":176,"29":164,"30":61

Line: 1 Col: 1 | 🚍

₹ =0 | 🕀

### No

ow Let's Allo	w For Arbitrary Passkey Entry
🔴 🕘 🌲 Extensions 🛛 🗙 🔯 Settings - Pas	skeys X G Passkeys X G Sign in - Google Accounts X +
← → C  accounts.google.com/signin/v2/challenge/pk/	oresend?TL=AG7eRGBdf4qlOG_xU-ORzfTc5mgVt_C2jz-l0tLUpKiGsg_EfOql8mZPUEbi1dbg&cid=1&continue=https 🖞 🏠 🕒 💏 🗄
	accounts.google.com says Paste Id
	Cancel OK
	Use your passkey to confirm it's really you cedge318@gmail.com ~
	Your device will ask for your fingerprint, face, or screen lock
	Try another way Continue
	English (United States) - Help Privacy Terms

× G Passkeys	×	G Sign in - Google Acc	counts × +				~
G7eRGBdf4qlOG_xU-OR	zfTc5mgVt_C2jz-l	0tLUpKiGsg_EfOql8m	ZPUEbi1dbg&cid	=1&continue=https.	Ů☆	<mark>⊙</mark> 券 □	<b>ल</b> :
ccounts.google.com say	/S						
aste Id							
	Ca	ncel OK					
Use your pas	skev to cor	firm it's					
, ,	ally you						
R cedge	318@gmail.com						
×							
		<b>*</b>					
Your device will ask for y	our fingerprint, face	, or screen lock					
-							
Try another way		Continue					



# Paste In The Passkey From The .json

nd?TL=AG7eRGBdf4qlOG\_xU-ORzfTc5mgVt\_C2jz-l0tLUpKiGsg\_EfOql8mZPUEbi<sup>,</sup>

accounts.google.com says

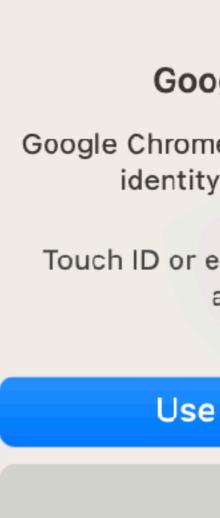
Paste Id

pTNbIFb\_0A8ZS7zc\_ljPQ3khRl

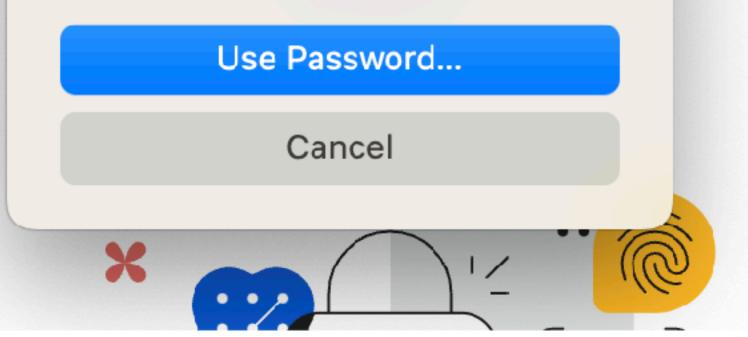
Use vour pass

6		
JHqgla-pzKcN	NeiiYIU	
	Cancel	ОК
skev to	confirm	it's

# Give Fingerprint



Us





### **Google Chrome**

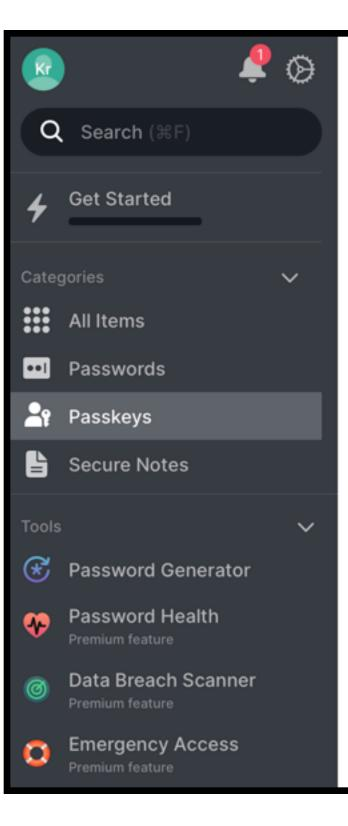
Google Chrome is trying to verify your identity on google.com.

Touch ID or enter your password to allow this.

rm i

# What's Cool About Browser Extensions...

### Some Password Managers Use Them





### Enjoy an easier way to log in

When you create a passkey with NordPass on a website, it will appear here

Learn More

# See How Others Handle Them

### InjectedPasswordless.js

n[e.charCodeAt(r+3)],u[f++]=t>>16&255,u[f++]=t>>8&255,u[f++]=255&t;2===a&&(t=n[e.charCodeAt(r)]<<2] n[e.charCodeAt(r+1)]>>4,u[f++]=255&t);1===a&&(t=n[e.charCodeAt(r)]<<10|n[e.charCodeAt(r+1)]<<4| n[e.charCodeAt(r+2)]>>2,u[f++]=t>>8&255,u[f++]=255&t);return u},t.fromByteArray=function(e){for(var t,n=e.length,o=n%3,i=[],s=16383,a=0,E=n-o;a<E;a+=s)i.push(u(e,a,a+s>E?E:a+s));1===o? urn i.join("")};for(var r=[],n=[],o="undefined"!==typeof Uint8Array? o,i,s=[],a=t;a<n;a+=3)o=(e[a]<<16&16711680)+ n["-".charCodeAt(0)]=62,n["\_".charCodeAt(0)]=63},8764:(e,t,r)=>{"use strict";var n=r(9742),o=r(645),i="function"===typeof Symbol&"function"===typeof Symbol.for? RangeError('The value "'+e+'" is invalid for option "size"');var t=new Uint8Array(e);return (e,t);if(ArrayBuffer.isView(e))return function(e){if(W(e,Uint8Array)){var t=new Uint8Array(e);return allocate Buffer larger than maximum size: 0x"+s.toString(16)+" bytes");return 0|e}function S(e,t) {case"ascii":case"latin1":case"binary":return r;case"utf8":case"utf-8":return 0===t||t<0)&&(t=0),t>this.length)return"";if((void 0===r|| {case"hex":return v(this,t,r);case"utf8":case"utf-8":return L(this,t,r);case"ascii":return U(this,t,r);case"latin1":case"binary":return w(this,t,r);case"base64":return R(e,t,r,n,o){if(0===e.length)return-1;if("string"===typeof r?(n=r,r=0):r>2147483647? {if(o)return-1;r=e.length-1}else if(r<0){if(!o)return-1;r=0}if("string"===typeof</pre> t&&(t=E.from(t,n)),E.isBuffer(t))return 0===t.length?-1:\_(e,t,r,n,o);if("number"===typeof t)return t&=255, "function"===typeof Uint8Array.prototype.indexOf?o?

Open with BBEdit

```
(()=>{var e={9742:(e,t)=>{"use strict";t.byteLength=function(e){var t=E(e),r=t[0],n=t[1];return 3*(r+n)/4-
n},t.toByteArray=function(e){var t,r,i=E(e),s=i[0],a=i[1],u=new o(function(e,t,r){return 3*(t+r)/4-r}
(0,s,a)),f=0,h=a>0?s-4:s;for(r=0;r<h;r+=4)t=n[e.charCodeAt(r)]<<18|n[e.charCodeAt(r+1)]<<12|n[e.charCodeAt(r+2)]<<6|
(t=e[n-1],i.push(r[t>>2]+r[t<<4&63]+"==")):2===o&&(t=(e[n-2]<<8)+e[n-1],i.push(r[t>>10]+r[t>>4&63]+r[t<<2&63]+"="));ret
Uint8Array:Array.i="ABCDEFGHIJKLMN0PQRSTUVWXYZabcdefghijklmnopqrstuvwxyz0123456789+/",s=0,a=i.length;s<a;+</pre>
+s)r[s]=i[s],n[i.charCodeAt(s)]=s;function E(e){var t=e.length;if(t%4>0)throw new Error("Invalid string. Length must be
a multiple of 4");var r=e.indexOf("=");return-1===r&&(r=t),[r,r===t?0:4-r%4]}function u(e,t,n){for(var
(e[a+1]<<8&65280)+(255&e[a+2]),s.push(r[(i=o)>>18&63]+r[i>>12&63]+r[i>>6&63]+r[63&i]);return s.join("")}
Symbol.for("nodejs.util.inspect.custom"):null;t.lW=E,t.h2=50;var s=2147483647;function a(e){if(e>s)throw new
Object.setPrototypeOf(t,E.prototype),t}function E(e,t,r){if("number"===typeof e){if("string"===typeof t)throw new
TypeError('The "string" argument must be of type string. Received type number'); return h(e)} return u(e,t,r)}function
u(e,t,r){if("string"===typeof e)return function(e,t){"string"===typeof t&&""!==t||(t="utf8");if(!E.isEncoding(t))throw
new TypeError("Unknown encoding: "+t);var r=0|S(e,t),n=a(r),o=n.write(e,t);o!==r&&(n=n.slice(0,o));return n}
c(t.buffer,t.byteOffset,t.byteLength)}return A(e)}(e);if(null==e)throw new TypeError("The first argument must be one of
type string, Buffer, ArrayBuffer, Array, or Array-like Object. Received type "+typeof e);if(W(e,ArrayBuffer)||
e&&W(e.buffer,ArrayBuffer))return c(e,t,r);if("undefined"!==typeof SharedArrayBuffer&&(W(e,SharedArrayBuffer)||
e&&W(e.buffer,SharedArrayBuffer)))return c(e,t,r);if("number"===typeof e)throw new TypeError('The "value" argument must
not be of type number. Received type number');var n=e.valueOf&&e.valueOf();if(null!=n&&n!==e)return E.from(n,t,r);var
o=function(e){if(E.isBuffer(e)){var t=0|l(e.length),r=a(t);return 0===r.length||e.copy(r,0,0,t),r}if(void 0!
==e.length)return"number"!==typeof e.length||k(e.length)?a(0):A(e);if("Buffer"===e.type&&Array.isArray(e.data))return
A(e.data)}(e);if(o)return o;if("undefined"!==typeof Symbol&&null!=Symbol.toPrimitive&&"function"===typeof
e[Symbol.toPrimitive])return E.from(e[Symbol.toPrimitive]("string"),t,r);throw new TypeError("The first argument must
be one of type string, Buffer, ArrayBuffer, Array, or Array-like Object. Received type "+typeof e)}function f(e)
{if("number"!==typeof e)throw new TypeError('"size" argument must be of type number');if(e<0)throw new RangeError('The
value "'+e+'" is invalid for option "size"')}function h(e){return f(e),a(e<0?0:0|l(e))}function A(e){for(var
t=e.length<0?0:0|l(e.length),r=a(t),n=0;n<t;n+=1)r[n]=255&e[n];return r}function c(e,t,r){if(t<0||e.byteLength<t)throw</pre>
new RangeError('"offset" is outside of buffer bounds');if(e.byteLength<t+(r||0))throw new RangeError('"length" is</pre>
outside of buffer bounds');var n;return n=void 0===t&&void 0===r?new Uint8Array(e):void 0===r?new Uint8Array(e,t):new
Uint8Array(e,t,r),Object.setPrototypeOf(n,E.prototype),n}function l(e){if(e>=s)throw new RangeError("Attempt to
{if(E.isBuffer(e))return e.length;if(ArrayBuffer.isView(e)||W(e,ArrayBuffer))return e.byteLength;if("string"!==typeof
e)throw new TypeError('The "string" argument must be one of type string, Buffer, or ArrayBuffer. Received type '+typeof
e);var r=e.length,n=arguments.length>2&&!0===arguments[2];if(!n&&0===r)return 0;for(var o=!1;;)switch(t)
H(e).length;case"ucs2":case"ucs-2":case"utf16le":case"utf-16le":return 2*r;case"hex":return r>>>1;case"base64":return
F(e).length;default:if(o)return n?-1:H(e).length;t=(""+t).toLowerCase(),o=!0}}function p(e,t,r){var n=!1;if((void
r>this.length)&&(r=this.length),r<=0)return"';if((r>>>=0)<=(t>>>=0))return"'';for(e||(e="utf8");;)switch(e)
g(this,t,r);case"ucs2":case"ucs-2":case"utf16le":case"utf-16le":return P(this,t,r);default:if(n)throw new
TypeError("Unknown encoding: "+e);e=(e+"").toLowerCase(),n=!0}function T(e,t,r){var n=e[t];e[t]=e[r],e[r]=n}function
r=2147483647:r<-2147483648&&(r=-2147483648),k(r=+r)&&(r=o?0:e.length-1),r<0&&(r=e.length+r),r>=e.length)
Uint8Array.prototype.index0f.call(e,t,r):Uint8Array.prototype.lastIndex0f.call(e,t,r):_(e,[t],r,n,o);throw new
TypeError("val must be string, number or Buffer")}function _(e,t,r,n,o){var i,s=1,a=e.length,E=t.length;if(void 0!
```

## See them all

### **Extensions Manager**

<b>U</b>	-	-
_		

Name	Vendor	Туре	Status	Path	Version	SDK
	Microsof	App Extension	Not Ins	/Applications/Microsoft Word.app/Contents/Plugins/Wo		
CalendarWidgetExten	Microsof	App Extension	Not Ins	/Applications/Microsoft Outlook.app/Contents/PlugIns/	16.76.1	com.apple.widgetkit-extension
CiscoAudioDevice	Cisco W	App Extension	Not Ins	/Applications/Cisco Webex Meetings.app/Contents/Plu	1.0.1	
CiscoSparkMedia	Cisco W	App Extension	Not Ins	/Applications/Cisco Webex Meetings.app/Contents/Plu	1.0	
CiscoSparkMercury	Cisco W	App Extension	Not Ins	/Applications/Cisco Webex Meetings.app/Contents/Plu	1.0	
Developer	Develop	App Extension	Not Ins	/Applications/Developer.app/Contents/PlugIns/Develop	10.4.1	com.apple.widgetkit-extension
DeveloperAppKitBridge	Develop	App Extension	Not Ins	/Applications/Developer.app/Contents/PlugIns/Develop	1.0	
Dropbox	Dropbox	App Extension	Not Ins	/Applications/Dropbox.app/Contents/PlugIns/DropboxFi	181.4.5	com.apple.fileprovider-nonui
Dropbox Finder Exten	Dropbox	App Extension	Not Ins	/Applications/Dropbox.app/Contents/PlugIns/garcon.ap	2.10	com.apple.FinderSync
Dropbox Transfer	Dropbox	App Extension	Not Ins	/Applications/Dropbox.app/Contents/PlugIns/DropboxTr	1.0	com.apple.share-services
Microsoft Edge Widgets	Microsof	App Extension	Not Ins	/Applications/Microsoft Edge.app/Contents/PlugIns/Mic	99.0.11	com.apple.widgetkit-extension
NordPass® Password	NordPas	App Extension	Not Ins	/Applications/NordPass.app/Contents/PlugIns/safariExt		com.apple.Safari.extension
Okta Browser Plugin	Okta Ext	App Extension	Not Ins	/Applications/Okta Extension App.app/Contents/PlugIns	6.10.0	com.apple.Safari.web-extension
OneDrive File Provider	OneDriv	App Extension	Not Ins	/Applications/OneDrive.app/Contents/PlugIns/OneDrive	23.158	com.apple.fileprovider-nonui
OneDrive Finder Integ	OneDriv	App Extension	Not Ins	/Applications/OneDrive.app/Contents/PlugIns/FinderSy	23.158	com.apple.FinderSync
OneNote	Microsof	App Extension	Not Ins	/Applications/Microsoft OneNote.app/Contents/PlugIns/	16.76	com.apple.share-services
SecretChest	SecretC	App Extension	Not Ins	/Applications/SecretChest.app/Contents/PlugIns/Crede	1.0	com.apple.authentication-services-c.
Shortcuts	Particula	App Extension	Not Ins	/Applications/Particulars.app/Contents/PlugIns/Shortcu	52	com.apple.intents-service
Suspicious Package	Suspicio	App Extension	Not Ins	/Applications/Suspicious Package.app/Contents/PlugIn	4.0	com.apple.quicklook.preview
Swiftify	Swiftify f	App Extension	Not Ins	/Applications/Swiftify for Xcode.app/Contents/PlugIns/S	5.8.2	com.apple.dt.Xcode.extension.sourc.
TestFairy	TestFairy	App Extension	Not Ins	/Applications/TestFairy.app/Contents/PlugIns/TestFairy	1.0	com.apple.dt.Xcode.extension.sourc.
Twitter	Twitter.a	App Extension	Not Ins	/Applications/Twitter.app/Contents/PlugIns/ShareExten	9.30	com.apple.share-services
TwitterNotificationSer	Twitter.a	App Extension	Not Ins	/Applications/Twitter.app/Contents/PlugIns/TwitterNotif	9.30	com.apple.usernotifications.service
ZoomAudioDevice	zoom.us	App Extension	Not Ins	/Applications/zoom.us.app/Contents/PlugIns/ZoomAudi	1.0	
Twitter TwitterNotificationSer ZoomAudioDevice Show All Network	Twitter.a zoom.us	App Extension App Extension	Not Ins Not Ins party Extensions	/Applications/Twitter.app/Contents/PlugIns/TwitterNotif /Applications/zoom.us.app/Contents/PlugIns/ZoomAudi	9.30 1.0 Edge Extension	

### https://github.com/krypted/extensionsmanager/tree/main

### Buuuut...



**Ricky Mondello** @rmondello@hachyderm.io

iOS has an entire facility for third-party credential managers to plug into to be a data provider for passkeys.

Some third-party credential managers have instead decided to overwrite the JavaScript API in web browsers for passkeys and security keys, making it difficult for users to use the OS functionality, causing user experience havoc.

I've made my thoughts on this reckless behavior clear to them and will do what I can to fix this situation up. macaw.social/@april/1111210551...

It's pretty wild to use a web extension to overwrite browser built-in security-related API, like the WebAuthn API, when a browser and OS distributor has gone out of their way to build an entire API surface for you to plug into.

While this growing pain is figured out, please remember that passkeys are a password replacement, and most people aren't juggling two credential managers around.

Either way, I've heard the feedback, but there are others who should hear it, too. :)

Everyone has their reasons for doing things. The multiple password managers (it's not just one!) who are doing this are doing it for good reasons:

1. They want to innovate with the user experience and improve user understanding.

2. This is what they \*have to\* do on some platforms, because there's no other way to deliver passkey integration.

These are growing pains while everyone works together to figure this out. Everyone is acting in good faith. So no negativity in the replies, please. :)

# We have thoughts...

# The Genesis Problem

# Legacy flows vs New flows

# Are passkeys *actually* more phishing resistant

# Only one autofill provider at a time

# Developers don't have to do some things...

### Can a user with a personal Apple ID later sign in with MAID and get passkeys?

The MAID must be the primary account holder

# The identity ecosystem: Passwords, Platform SSO, keys, certificates, and passkeys (oh my)

# That One Takeaway

# Further Reading

# Some Apple passkey docs

- <u>https://developer.apple.com/passkeys/</u>
- <u>https://developer.apple.com/documentation/authenticationservices/</u> <u>aspasskeycredentialidentity?changes= 2 9&language=objc</u>
- <u>https://developer.apple.com/documentation/authenticationservices/</u>
- https://developer.apple.com/forums/thread/731615

ascredentialproviderextensioncontext/4172624-completeassertionreguest

# Useful Links

- Webauthn.guide: Webauthn documentation
- Webauthn.io: Reference implementation for testing
- Matt Miller from Cisco && <u>webauthn.io</u>: <u>https://podcast.macadmins.org/</u> <u>2023/02/27/episode-304-webauthn-and-webauthn-io/</u>
- Directory of sites that support Passkeys: <u>https://passkeys.directory/</u>
- See Extensions: <u>https://github.com/krypted/extensionsmanager</u>
- See passkey stuffs: <u>https://github.com/krypted/webauthn-inspector</u>